

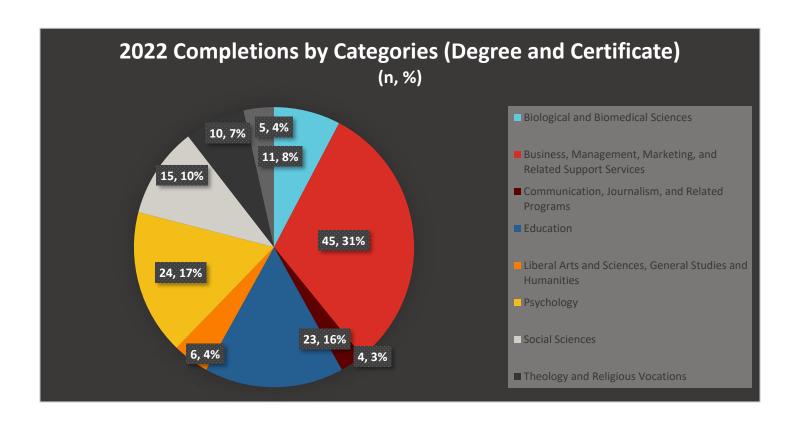
Office of Institutional Effectiveness

Student Right-To-Know Act

The Student Right-to-Know Act, passed by Congress in 1990, requires institutions eligible for Title IV funding, under the Higher Education Act of 1965, to calculate completion or graduation rates of certificate- or degree-seeking, full-time students entering that institution, and to disclose these rates to current and prospective students. Every institution that participates in any Title IV program and is attended by students receiving athletically-related student aid is required to disclose graduation/completion rates of all students as well as students receiving athletically-related student aid by race/ethnicity, gender and by sport, and the average completion or graduation rate for the four most recent years, to parents, coaches, and potential student athletes. To read more about the Student Right-to-Know Act, please visit the National Center for Education Statistics website at http://nces.ed.gov.

Updated 3/1/2023

*All data below is sourced from the U.S. Department of Education, National Center for Education Statistics, Integrated Postsecondary Education Data System (IPEDS), unless otherwise specified

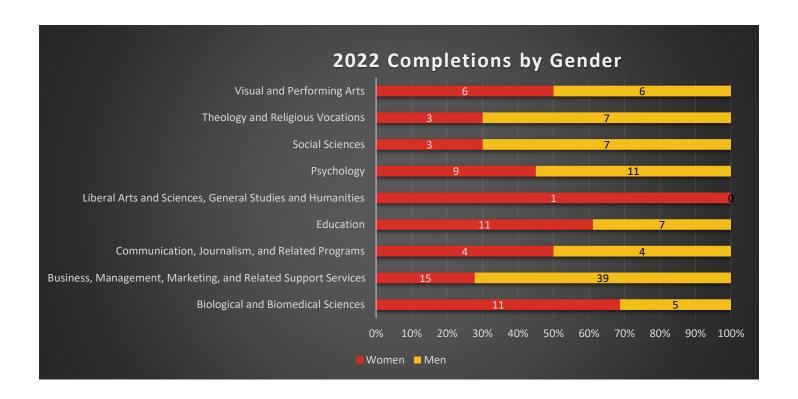




Office of Institutional Effectiveness

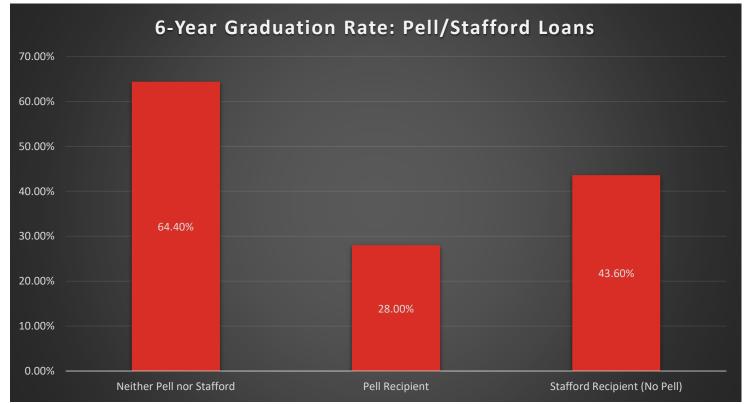
Bachelor's Degree 6-year Completion Rates		
2022	45%	
2021	36%	
2020	43.8%	
2019	50.0%	
2018	45.1%	
2017	46.9%	
2016	35.6%	

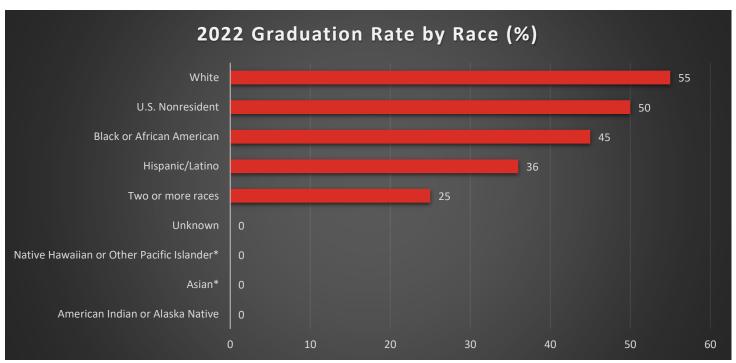
First-time, Full-time Freshmen Retention Rates		
2022	60%	
2021	48%	
2020	47%	
2019	56%	
2018	59%	
2017	66%	
2016	52%	





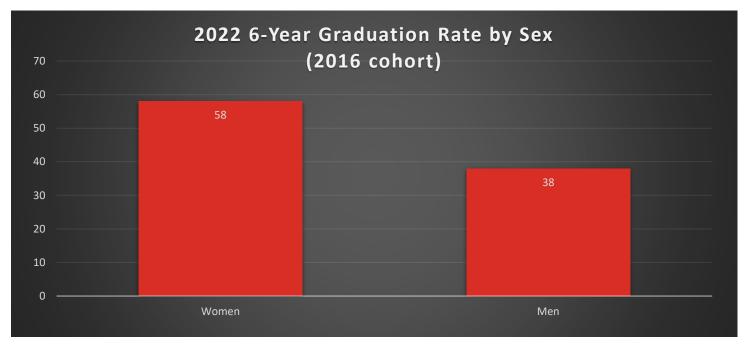
Office of Institutional Effectiveness







Office of Institutional Effectiveness





Office of Institutional Effectiveness

Alumni Survey Results

2021 Alumni Survey	All alumni (1960's-2021) n=263	2015-2019 Graduates	Recent grads (2020-2021)
Currently employed*	73.6%	n=80 84.4%	n=37 97.3%
Employed full-time*	73%	81.2%	80.3%
Completed/enrolled in/will enroll in graduate school	44.9%	42.5%	48.6%
Current/recent employment related to their ACU degree	61.6%	53.8%	62.1%
Pursuing/Completed Graduate Degrees	All alumni (1960's-2021) n=111	2015-2019 Graduates n=32	Recent grads (2020-2021) n=17
Post-Baccalaureate Certificate	2.7%	0	0
Master of Arts	27.9%	28.1%	17.6%
Master of Science	17.1%	28.1%	11.8%
Master of Divinity	7.2%	3.1%	11.8%
Master of Education	10.8%	6.2%	5.9%
Master of Fine Arts	1.8%	0	0
Other Master's Program	11.7%	12.4%	29.4%
Doctorate	12.6%	6.2%	5.9%
Law Degree	6.3%	6.2%	11.8%
Medical Degree	5.4%	9.4%	11.8%
Felt prepared for graduate school	72.9%	75%	66.7%

^{*} Employed portion excludes those retired and those who are unemployed and not seeking work

Recent Graduates Survey Results

2022 Graduation Survey (n=138)		
Will be employed after graduation*	78%	
Employed full-time	61%	
Employed part-time	17%	
Attending graduate school immediately after graduation	24%	
*Employed portion excludes those who are unemployed and not seeking work		